

San Bernardino County Pool Summary (as of 10/31/2021)

Security Type	Par Value	Amortized Cost	Market Value	Market % of Portfolio	Yield to Maturity at Cost	Wtd. Avg. Maturity	Effective Duration
Agency Mortgage-Backed	223,819,147	237,535,725	233,563,965	2.4%	0.94%	1295	3.27
Asset-Backed Securities	414,257,735	414,263,288	413,946,576	4.3%	0.67%	1065	1.45
Bank Notes	15,000,000	14,998,315	15,097,602	0.2%	2.23%	139	0.27
Certificates of Deposit	2,130,000,000	2,130,003,338	2,129,041,875	22.3%	0.18%	170	0.43
Collateralized CD	0	0	0	-	-	-	-
Commercial Paper	1,580,000,000	1,579,244,799	1,579,212,823	16.6%	0.15%	106	0.27
Corporate Notes	365,500,000	365,345,505	364,640,864	3.8%	0.81%	836	1.56
Federal Agencies	2,478,240,000	2,480,079,661	2,492,717,609	26.1%	0.99%	691	1.71
Money Market Funds	4,000,000	4,000,000	4,000,000	0.0%	0.02%	1	0.00
Municipal Debt	0	0	0	-	-	-	-
Repurchase Agreements	0	0	0	-	-	-	-
Bank Deposit Account	25,000,000	25,000,000	25,000,000	0.3%	0.05%	1	0.00
NOW Account	200,000,000	200,000,000	200,000,000	2.1%	0.07%	1	0.00
Joint Powers Authority	400,000,000	400,000,000	400,000,000	4.2%	0.05%	1	0.00
Supranationals	250,000,000	250,254,375	251,781,400	2.6%	0.94%	445	1.08
U.S. Treasuries	1,400,000,000	1,400,559,697	1,428,886,715	15.0%	1.67%	655	1.73
Total Securities	9,485,816,882	9,501,284,704	9,537,889,429	100.0%	0.68%	456	1.08
Cash Balance	204,892,166	204,892,166	204,892,166				
Total Investments	9,690,709,048	9,706,176,870	9,742,781,594				
Accrued Interest		16,091,431	16,091,431				
Total Portfolio	9,690,709,048	9,722,268,301	9,758,873,025				

^{1.} Yield for the money market funds is a weighted average of the month-end yields for the Federated, Goldman, Fidelity, and Morgan Stanley money market funds.

^{2.} Yield for the Joint Powers Authority is a weighted average of the month-end yields for the CAMP and CalTRUST Liquidity funds.

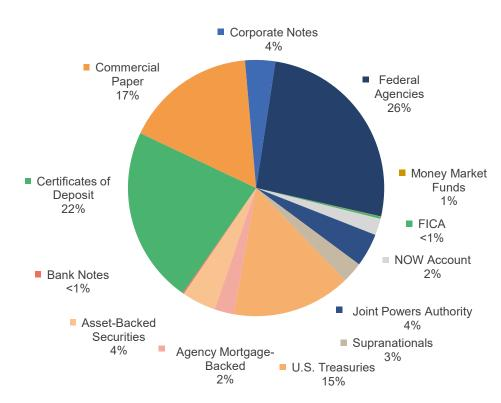
[.] Statistics for the total portfolio include money market funds.

^{4.} Market prices are derived from closing bid prices as of the last business day of the month as supplied by F.T. Interactive Data, Bloomberg, or Telerate.

^{5.} Percentages may not sum to 100% based on rounding differences.



Sector Distribution



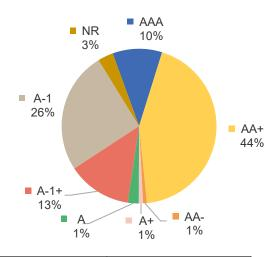
Sector	Market Value		
Agency Mortgage-Backed	\$233,563,965		
Asset-Backed Securities	\$413,946,576		
Bank Notes	\$15,097,602		
Certificates of Deposit	\$2,129,041,875		
Collateralized CD	\$0		
Commercial Paper	\$1,579,212,823		
Corporate Notes	\$364,640,864		
Federal Agencies	\$2,492,717,609		
Money Market Funds	\$4,000,000		
Municipal Debt	\$0		
Repurchase Agreements	\$0		
FICA	\$25,000,000		
NOW Account	\$200,000,000		
Joint Powers Authority	\$400,000,000		
Supranationals	\$251,781,400		
U.S. Treasuries	\$1,428,886,715		

Percentages may not sum to 100% due to rounding.



Credit Quality Distribution

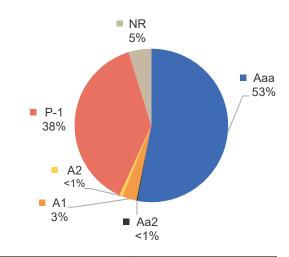
S&P RATINGS



Credit Rating	Market Value
A-1+ (Short-Term)	\$1,279,356,396
A-1 (Short-Term)	\$2,428,898,302
AAA (Long-Term)	\$988,960,077
AA+ (Long-Term)	\$4,155,168,289
AA (Long-Term)	\$0
AA- (Long-Term)	\$74,832,181
A+ (Long-Term)	\$84,609,390
A (Long-Term)	\$220,296,895
Not Rated	\$305,767,899

Percentages may not sum to 100% due to rounding.

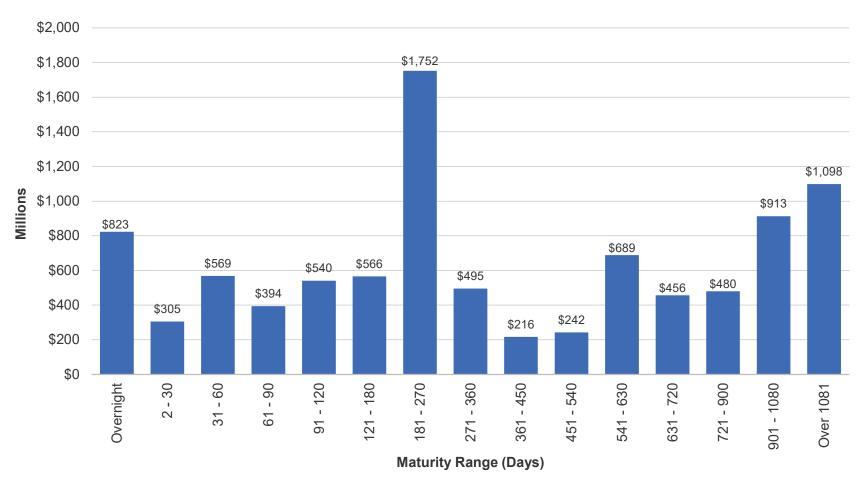
MOODY'S RATINGS



Credit Rating	Market Value
P-1 (Short-Term)	\$3,658,265,948
Aaa (Long-Term)	\$5,042,023,069
Aa1 (Long-Term)	\$0
Aa2 (Long-Term)	\$27,499,154
Aa3 (Long-Term)	\$0
A1 (Long-Term)	\$286,614,356
A2 (Long-Term)	\$65,624,955
A3 (Long-Term)	\$0
Not Rated	\$457,861,947



Maturity Distribution



Maturity range assumes no securities are called.



San Bernardino County Pool Portfolio Yield Summary

	Yield to Maturity
Month	At Cost
October 2020	1.08%
November 2020	1.03%
December 2020	0.95%
January 2021	0.95%
February 2021	0.92%
March 2021	0.83%
April 2021	0.81%
May 2021	0.79%
June 2021	0.73%
July 2021	0.76%
August 2021	0.73%
September 2021	0.71%
October 2021	0.68%

^{1.} Gross yields not including non-earning assets (compensating bank balances) or administrative costs for management of the pool.

^{2.} All historical yields restated to include money market funds.